









EPC = C

Winkworth

Extended and very well presented end of terrace house situated close to Mudeford Wood and within easy reach of award winning beaches, local schools and the picturesque Mudeford quay.

9 Grange Road, Mudeford BH23 4JD

01425 274444

Price: £399,950 Tenure: Freehold

mudeford@winkworth.co.uk

Situation:

The property is situated within easy reach of some of the area's most beautiful beaches and unspoilt coastline with Mudeford's sandy Avon Beach and Friars Cliff Beach easily accessible. Mudeford Quay and Stanpit Marsh Nature Reserve are within walking distance.

The nearby historic town of Christchurch has a wide range of shops, restaurants and banks. More extensive facilities can be found further afield at Bournemouth and Southampton.

A short car ride from the property is the New Forest National Park offering some of the country's most stunning countryside interwoven with ancient woodlands.

Christchurch Railway Station provides a fast and regular service to Bournemouth, Southampton and London Waterloo. Bournemouth and Southampton International Airports are also within a short drive.

Description:

This extended and very well presented end of terrace house boasts accommodation of approx. 1000 sq. ft. with light and airy rooms and neutral décor. Featuring three good sized bedrooms, a modern family bathroom, separate downstairs cloakroom, generous living accommodation, garage and enclosed rear garden. This lovely home is situated in the

heart of a bustling area and within the catchment area of some excellent local schools.

The ground floor includes an entrance hall, lounge with semi bay window, separate cloakroom, stunning open plan kitchen/dining room with a semi vaulted ceiling, Velux windows and a range of integrated appliances. Door to understairs storage cupboard.

Wood flooring runs throughout the ground floor space apart from the tiled cloakroom.

The first floor enjoys two good sized double bedrooms, each with built-in wardrobes and a smaller third bedroom perfect as a single room/ nursery or home office. The fully tiled family bathroom has been well fitted with a panelled bath with mixer taps and wall mounted shower and shower screen, wash hand basin and WC.

From the landing there is also an airing cupboard and loft hatch providing access to the loft space.


Outside

French doors open from the kitchen to a raised decking and the enclosed garden which is mainly laid to lawn. There is a timber gate at the rear providing access from the parking area. There is a garage in a block of two at the rear with up and over door and eaves storage space.

There is also a pretty front garden with path leading to the front door.

At a glance...

- Extended end of terrace house
- Three bedrooms
- Lounge
- Spacious open plan kitchen/dining room
- Family bathroom
- Ground floor cloakroom
- Garage & parking at rear
- Enclosed rear garden
- Immaculate presentation
- Close to Mudeford Wood & award winning beaches
- BCP Council Tax Band "C"

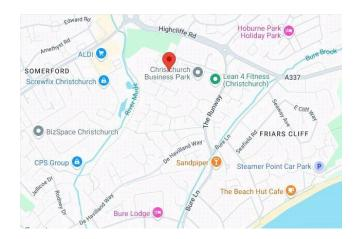


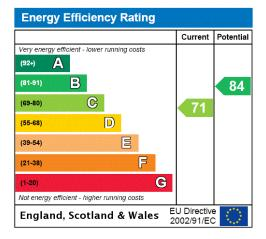












Winkworth wishes to inform prospective buyers and tenants that these particulars are a guide and act as information only. All our details are given in good faith and believed to be correct at the time of printing, but they don't form part of an offer or contract. No Winkworth employee has authority to make or give any representation or warranty in relation to this property. All fixtures and fittings, whether fitted or not are deemed removable by the vendor unless stated otherwise and room sizes are measured between internal wall surfaces, including furnishings.

Mudeford | 01425 274444 | mudeford@winkworth.co.uk

